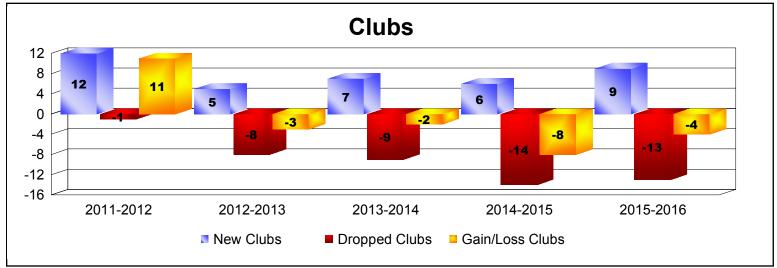
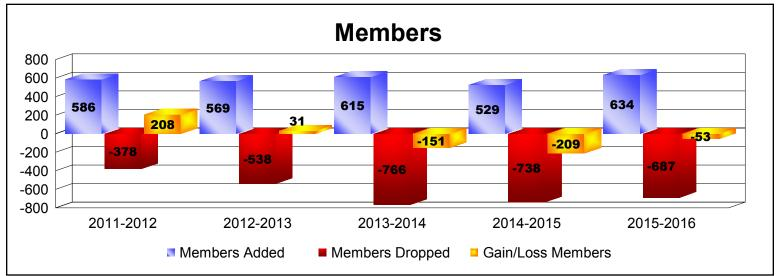
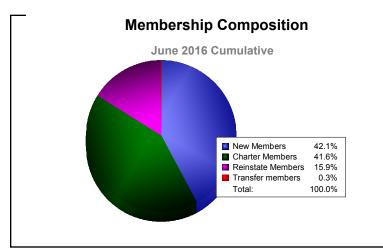
District 323 C

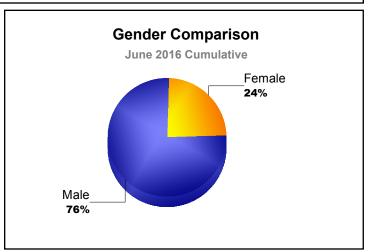
As of June 2016 Cumulative

Year	New Clubs	Dropped Clubs	Gain/ Loss Clubs	New Members	Charter Members	Reinstate Members	Transfer Members	Total Member Added	Total Members Dropped	Gain/ Loss Members
2011-2012	12	-1	11	285	268	28	5	586	-378	208
2012-2013	5	-8	-3	324	190	48	7	569	-538	31
2013-2014	7	-9	-2	323	174	106	12	615	-766	-151
2014-2015	6	-14	-8	248	211	63	7	529	-738	-209
2015-2016	9	-13	-4	267	264	101	2	634	-687	-53
Average	8	-9	-1	289	221	69	7	587	-621	-35









MBR0065 Page 1 of 1 9/15/2016 10:43:33AM